
Project:	Part #:
Type:	

4" & 6" Square Retrofit Downlights

5-CCT Selectable







Retrofit Downlights







Detail Specifications:

- · Finish: White, Black, Bronze, Custom
- · Wet Location Rated
- · Beam Angle: 100°
- Chip: SMD 2835, R9 >50, CRI >90
- 3 Step MacAdam Ellipses
- Operating Temperature: -40° 114° F
- · Lens: Frosted acrylic, non-yellowing
- Wet Location Rated
- · Average life (L70) of 50,000 hours

Applications:

- General Recessed Lighting
- Residential & Multifamily
- · Office and Meeting Rooms
- · Education, Healthcare, Retail, Hospitality

Product Information:

- 5-CCT Selectable: 27/30/35/40/50K
- Fixture includes orange led quick connect and E26 base adapter · Ideal for use in both remodel and new construction applications
- Di-cast aluminum housing and trim for better heat dissipation

Driver Options:

- 120V Triac Dimmable down to 5%
- Built in 2.5Kv Surge Protector
- Flicker Free

Mounting & Installation:

- 4": Tension clip springs fit into most 4" compatible recessed cans
- 6": Springs clips fit into most 5 &6" compatible recessed cans
- Retrofit into existing housing with E26 socket
- Can be removed from below the ceiling for service or replacement

Certifications:

- ETL Listed for USA and CAEnergy Star Certified
- CA Title 24 JA8-2022 CEC Listed
- · Meets LM-79 & LM-80 Standards
- FCC CFR 47, GCC Part 15, Subpart B:2017
- IC Rated and ASTM-E283 Air-Tight
- 5 Year Limited Warranty

Series

LED-DL-SQ-4-11W-5CCT 11W • 750Lm LED-DL-SQ-6-14W-5CCT 14W • 1,100Lm

Optional Accessories (Order Separately)

4" Trim Options 6" Trim Options

DL-SQ-4-TRIM-BLK-SM DL-SQ-6-TRIM-BLK-SM C4-NC-ICAT-LED C4-NC-ICAT-LED-FR LED-EMB-25W

DL-SQ-4-TRIM-BZ-SM

Bronze Smooth

Black Smooth

DL-SQ-6-TRIM-BZ-SM

Bronze Smooth

Housing & Cans

Fire Rated Housings & Cans

4" IC Rated Can:

Emergency Backup (Field Install)

-HV-0/10V-2P

Black Smooth

4" IC Rated Can:

New Construction

4" IC Rated Can:

Retrofit

C6-NC-ICAT-LED 6" IC Rated Can: **New Construction**

C6-RM-ICAT-LED 6" IC Rated Can:

Retrofit

C4-RM-ICAT-LED C6-NC-ICAT-LED-FR

New Construction Up to 24W fixtures

6" IC Rated Can: **New Construction**

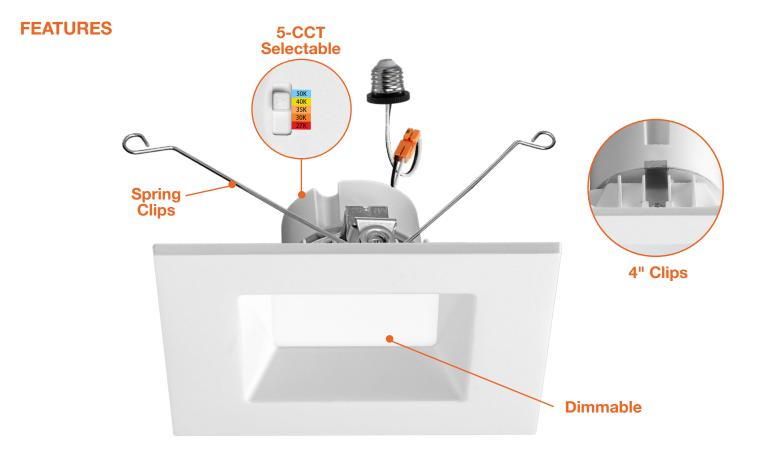
1. Field installable.

Specs and model numbers are subject to change with or without notice.

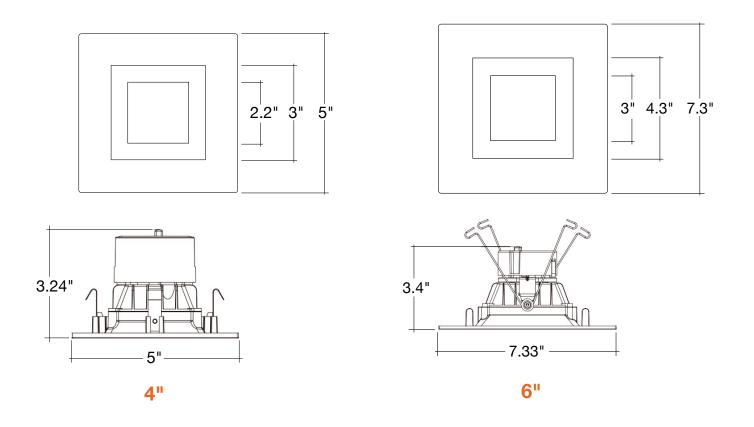
Lasts 90 minutes.

4" & 6" Square Retrofit Downlights

5-CCT Selectable



DIMENSIONS




4" & 6" Square Retrofit Downlights

5-CCT Selectable









C4-NC-ICAT-LED **C6-NC-ICAT-LED**



C4-NC-ICAT-LED-FR C6-NC-ICAT-LED-FR



LED-EMB-25W-HV-0/10V-2P

Model	Voltage	Watts	Lumens	Color	CRI
LED-DL-SQ-4-11W-5CCT	120V	11w	750	27/30/35/40/50K	>90
LED-DL-SQ-6-14W-5CCT	120V	14w	1100	27/30/35/40/50K	>90

Downlight Trims

Accessory Model	Description
DL-SQ-4-TRIM-BLK-SM	DL-SQ-4 Black Smooth Trim
DL-SQ-4-TRIM-BZ-SM	DL-SQ-4 Bronze Smooth Trim
DL-SQ-6-TRIM-BLK-SM	DL-SQ-6 Black Smooth Trim
DL-SQ-6-TRIM-BZ-SM	DL-SQ-6 Bronze Smooth Trim

HOUSING & CANS

Model	Voltage	Description
C4-NC-ICAT-LED	120-277V	4" IC Rated Can (New Construction)
C4-RM-ICAT-LED	120-277V	4" IC Rated Can (Remodel)
C6-NC-ICAT-LED	120-277V	6" IC Rated Can (New Construction)
C6-RM-ICAT-LED	120-277V	6" IC Rated Can (Remodel)

FIRE RATED HOUSING & CANS

Model	Voltage	e Description	
C4-NC-ICAT-LED-FR	120-277V	4" Fire Rated IC Can (New Construction)	
C6-NC-ICAT-LED-FR	120-277V	6" Fire Rated IC Can (New Construction)	

BATTERY BACK-UP

Accessory	Description
LED-EMB-25W-HV-0/10V-2P	Up to 24W fixtures

TESTED COMPATIBLE DIMMERS Other dimmers may be compatible but have not been tested. Please contact us for more information. TRIAC/ELV Dimmers

Lutron	Leviton	Eaton
DVCL-153P	R62-06674-P0W	SAL06P-LA-K
MACL-153MH	R12-06672-1LW	
CTCL-153P	6602	
P-PKG1W-WH-R	R50-IPL06-10M	