Work Light High Bay

Linkable Series





Project: _ Type:

- **Detail Specifications:** IP Rating: IP64 Water & Dust Resistant Beam Angle: 360°
- CCT: 5000K

- Finish: EnVision Orange
 Chip: SMD 2835, R9 >50, CRI >80
 Operating Temperature: -40° 114° F
- Average life (L70) of 50,000 hours

Applications:

- Temporary Lighting
- Jobsites

Product Information:

- Heavy duty material for hard construction environment
 Omni-directional light distribution
- Instant-On to full brightness
- Lightweight design
- · Foldable hook: compact and easy to transport
- · Shatter-resistant wire guard on each unit
- On/Off button on each fixture
- · Linkable: Plug and play in series
- 60W: 12 units max run
- 100W: 8 units max run
- 150W: 6 units max run
- Includes linkable cord + plug: 18AWG Gauge SJTW - 60W: 15ft cord
- 100W & 150W: 35ft cord

Driver Options:

• 120V

- 6kV Surge protection
- Non-Dimmable
- PF >0.9, 50/60Hz

Mounting & Installations:

- Integrated 18AWG Gauge Cord 3 prong plug
- · Female receptacle on each unit for continuous run

Certifications:

- UL Listed for USA and CA
- 5 Year Limited Warranty
- FCC CFR 47, GCC Part 15, Subpart B:2017

Series

LED-WKL-60W-50K-15 7,800 Lumens LED-WKL-100W-50K-35 13,000 Lumens LED-WKL-150W-50K-35 19.500 Lumens

Specs and model numbers are subject to change with or without notice. Customization of product is available.

Work Light

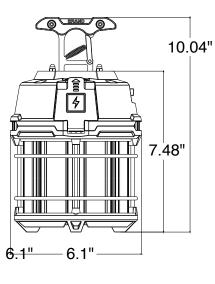
Part #:

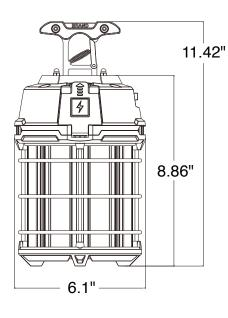


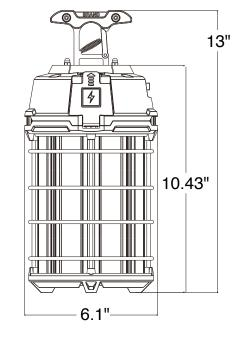




DIMENSIONS









100W

150W